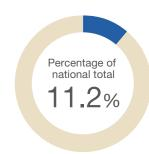


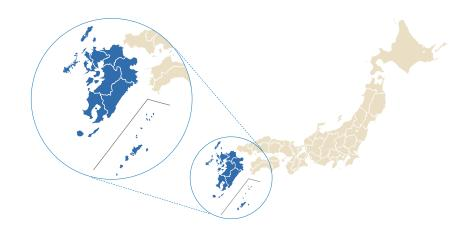
## Snapshot of Kyushu

Since its establishment in 1951, the mission of the Kyushu Electric Power Company has been to assure quality and comfort in life for customers and their local communities by providing a stable supply of electricity. We have weathered many changes, including post-war reconstruction and subsequent high economic growth, the oil shocks of the 1970s and the recent deregulation of the electric power industry. In the decades to come, we will continue to fulfill our social responsibility through the discharge of our mission.

Area (As of October 1, 2015)

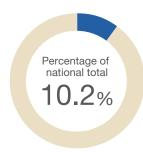
42,231 km<sup>2</sup>





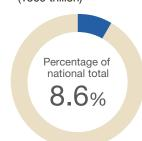
Population (As of October 1, 2015)

13,020,000



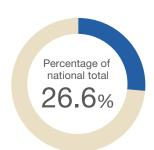
Nominal Gross Regional Product (Fiscal 2013)

Approx. ¥44 trillion (¥509 trillion)



IC production value (fiscal 2015)

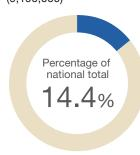
¥606.7 billion



Automobile production (fiscal 2015)

1,330,000

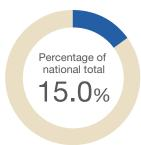
(9.190.000)



Crude steel production (fiscal 2015)

15,630,000 tons

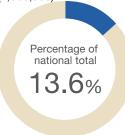
(1,044,250,000 tons)



Non-Japanese entrants in Kyushu (fiscal 2015)

2,830,000

(2,060,000)



(Source) Geospatial Information Authority of Japan "Areas of prefectures and municipalities in Japan," Ministry of Internal Affairs and Communications "Population Census 2015," Cabinet Office "Report on Prefectural Accounts," Kyushu Bureau of Economy, Trade and Industry "Recent Economic Trends within the Jurisdiction" and Ministry of Justice "Statistical Survey on Legal Migrants"

<sup>\*</sup> Percentage of national total figures are in parentheses